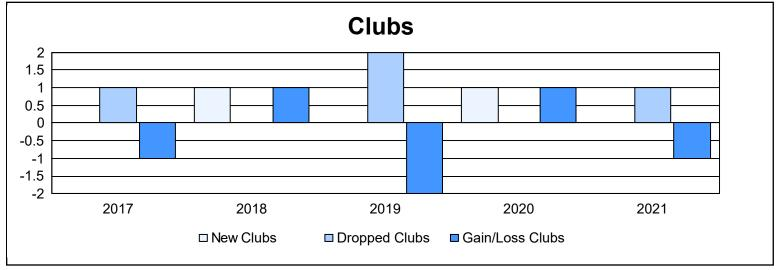
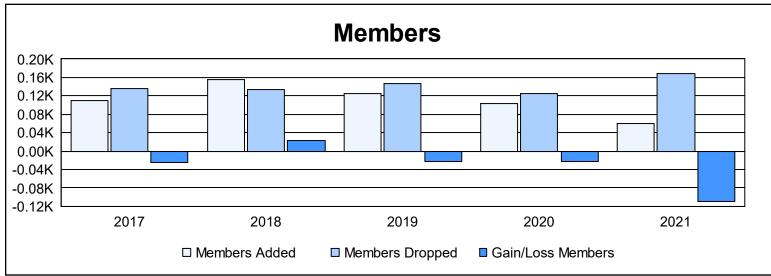
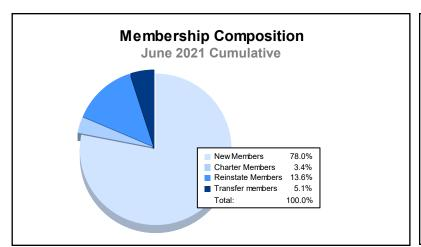
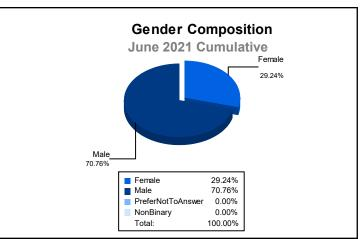
District 9 EC As of June 2021 Cumulative

Year	New Clubs	Dropped Clubs	Gain/ Loss Clubs	New Members	Charter Members	Reinstate Members	Transfer Members	Total Member Added	Total Members Dropped	Gain/ Loss Members
2016-2017	0	1	-1	98	2	3	7	110	135	-25
2017-2018	1	0	1	114	31	6	5	156	133	23
2018-2019	0	2	-2	98	13	6	7	124	147	-23
2019-2020	1	0	1	79	21	0	3	103	126	-23
2020-2021	0	1	-1	46	2	8	3	59	168	-109
Average	0	1	0	87	14	5	5	110	142	-31









MBR0065 Page 2 of 2 11/15/2021 2:33:06AM